

For reprints, email media.impact@usc.edu.

Edited by Veronica Jauriqui and the Media Impact Project Publication design by Veronica Jauriqui

Lauren Fuhrmann has worked for the Wisconsin Center for Investigative Journalism since 2011. She previously researched audience engagement as a social media intern for Harvest Public Media and spent two years as a multimedia reporter for KBIA 91.3 FM and the Columbia Missourian.

Jason Alcorn is a multimedia journalist who leads technology projects and online strategy for Unicef, The Conservation Fund, and eBay, among others. His writing has been published by The Washington Post and Americas Quarterly, and his documentary video by Forbes.com.

Text by Jason Alcorn & Lauren Furhman

That's why we've created this guide, which features both conceptual perspectives for foundations and nuts-and-bolts advice for nonprofit news organizations. We hope you'll begin by reading the side that's most relevant to you, and then be drawn into the conversation by reading the other side. We also hope it sparks dialogue about your own projects—among staff, and between foundations and newsrooms.

DEVELOPING IMPACT METRICS FOR NONPROFIT JOURNALISM PROJECTS is no simple matter. Over the past several years, foundations, researchers and nationally recognized investigative newsrooms have all waded into the fray, offering competing models and arguments for and against. In the end, impact assessment comes down to a dialogue—about goals; how news informs, connects and engages communities; and how best to maintain journalistic integrity in the process.

A 2-in-1 Guide

A 2-in-1 Guide

DEVELOPING IMPACT METRICS FOR NONPROFIT JOURNALISM PROJECTS is no simple matter. Over the past several years, foundations, researchers and nationally recognized investigative newsrooms have all waded into the fray, offering competing models and arguments for and against. In the end, impact assessment comes down to a dialogue—about goals; how news informs, connects and engages communities; and how best to maintain journalistic integrity in the process.

That's why we've created this guide, which features both conceptual perspectives for foundations and nuts-and-bolts advice for nonprofit news organizations. We hope you'll begin by reading the side that's most relevant to you, and then be drawn into the conversation by reading the other side. We also hope it sparks dialogue about your own projects—among staff, and between foundations and newsrooms.

Text by Jessica Clark, research director for Media Impact Funders (mediaimpactfunders.org), a national network of foundations that support media in the public interest. She also directs Dot Connector Studio (dotconnectorstudio.com), a Philadelphia-based social impact media strategy and production firm.

This half of the guide is published in conjunction with the Media Impact Funders.



Edited by Veronica Jauriqui and the Media Impact Project Publication design by Veronica Jauriqui

For reprints, email media.impact@usc.edu.







Contents

- p № Mrap Up: Do's & Don't's
 - P 13 Tell Your Story
- ol Setting: What Happened?
- o Io Description of Torget Audiences
- - oal Setting: What Did We Do?
- o Cetting Specific: Evaluating Your Impact
 - p 4 What is Your Market?
 - p 2 Getting Storted: We're on a Mission
 - p 2 Justify Yourself!
 - p 1 Introduction
 - Contents

- Introduction
 - p 1 Why Fund News Now?
- 6 How Do You Define Impact?
- 7 Thinking Outside the Funnel
- O Drawing Clear Lines
- p 12 Should There Be A Prenup For Newsrooms?
- 5 Sharing Outcomes Out Loud
- p 17 Impact in Action
- p 10 Wrap Up: Do's & Don't's
- p 19 Footnotes

Let's get started!

million to our nonprofit newsrooms.

Fortunately, there are some templates to follow. In this guide, we give you concrete examples and recommendations based on our own experience writing successful proposals—and successful grant reports—that have brought more than \$1.5

think.

It may seem nearly impossible. The time frame of the grant seems too short for your grand vision. And you don't know what news you'll publish in the next 12 weeks, much less the next 12 months. Democracy itself depends on journalism, you might

How do you answer that question?

impact of your project.

And then you get to the part of the proposal that asks how you will measure the

general operating support.

You're at your desk working on a proposal for a grant that could transform your organization. It might give you the money to hire a new staff reporter or add an events manager. It might underwrite a series of stories on a critical topic or provide

INTRODUCTION





INTRODUCTION

JOURNALISM'S OLD BUSINESS MODELS—ONCE DEPENDENT ON LONG-STANDING relationships with advertisers, subscribers and politicians—are being reimagined. Emerging news outlets, many of them digital-first, are more about participatory journalism; they're more opinionated, more engaged and identified with users, and more reliant on topic-specific support. Nonprofit organizations are also reorienting themselves to produce news and information on subjects that would otherwise go uncovered.

Determining the impact of these next-generation nonprofit journalism projects is a journey that funders, editors and development staff are navigating together. This guide is intended to draw from the best current thinking on how to define and track the impact of these news outlets, and to provide foundations and newsrooms with guideposts to answer complex impact questions.

Why Fund News Now?

Over the past decade, foundation support of journalism has been growing. Many factors have driven this shift—economic disruptions in the newspaper economy, polarized political discourse, and a realization that social and mobile platforms allow for the creation of exciting new forms of civic information and dialogue.

If recent trends continue, foundations may have an even greater role in ensuring that citizens are informed, and community information needs are met. "Without the revenues to support them, newsrooms all over the country have been decimated," writes former Washington Post managing editor Robert G. Kaiser in an essay titled The Bad News About the News.

"Newspapers employed 59,000 journalists in 1989 and 36,000 in 2012 (and fewer since then)," he writes ".... One immediate effect of all these changes and cutbacks is that there's no paper in America today that can offer the same coverage of its

between your organization's activities, the outcomes of those activities, and—

world call a "THEORY OF CHANGE." Your theory of change is the arrows you draw

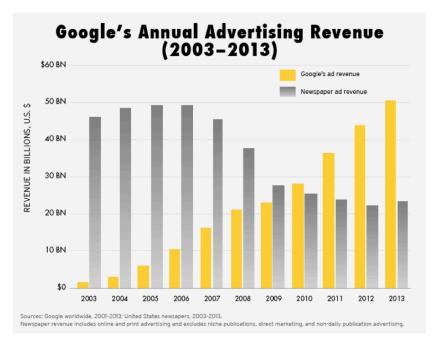
Along with a mission, you also need what people in the nonprofit and foundation

lately, it's probably long with a bunch of fancy words in it. Take our advice and use

You probably have an official mission statement, and unless you've reviewed it

city, suburbs, and state that it provided 20 or even 10 years ago, and scores of city halls and state legislatures get virtually no coverage by any substantive news organizations." 1

In other words, fewer reporters on the ground means there's less oversight and investigation. And, in turn, it means that citizens are less informed to participate in our democracy.



This matters not only to funders who want to support media, but those program officers focused on supporting work in other areas, such as education, science or criminal justice. As Michele McLellan and Eric Newton write in the 2011 guide, Journalism and Media Grant Making, "This is everyone's issue...No matter what you are trying to do in your community, you probably can't get it done without a healthy flow of news and information."2

Local and regional foundations are increasingly supporting projects and outlets designed to fill these gaps in accountability reporting. National and international foundations are investing in cross-platform investigative and data journalism projects that provide capacity lost in the shuttering of major broadcast organizations. Funders focused on a particular topic such as the arts, the environment or education are underwriting related beats.

DUSTIFY YOURSELF!

Getting Started: We're on a Mission

solve it? That's the standard you hold yourself up against at the end of every year simply: What problem was your organization founded to solve, and how do you GOOD IMPACT MEASUREMENT STARTS WITH A CLEAR MISSION, PUT EVEN MORE

and measure how much progress you've made.

through consequential storytelling. in the Pacific Northwest. We do that mission is to build a powerful citizenry **TASON:** At INVESTIGATEMEST, OUR



LAUREN: Atthe WISCONSINCENTERFORINVESTIGATIVE

training current and future generations of investigative and quantity of investigative reporting in Wisconsin, while strengthen democracy. We do that by increasing the quality JOURNALISM (WCIJ), we foster an informed citizenry and WisconsinWatch.org

ultimately—the impact.

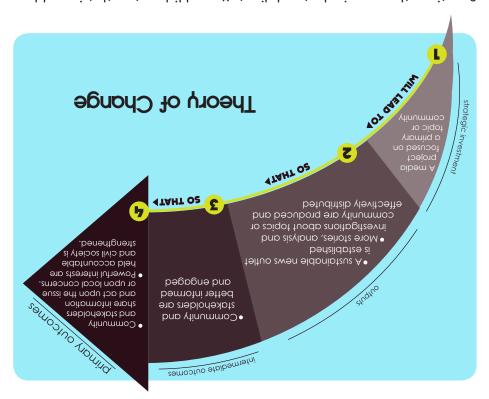
journalists.

the plainest language you can.

are a brilliant investment.

In the rest of this guide we'll show you patterns for each step of your theory of change that you can use with foundations to make the case that you—yes, you!—

Sometimes the arrow is short and direct. You publish a story that is read by a legislator who passes a new law. That's an easy story to tell, but it's sure hard to promise to a funder, so it's not a great answer to that all-important impact question.





Venture capitalists and individual investors are also jumping into the fray, often supporting highly visible digital-first platforms that have a public interest focus, such as First Look Media,³ supported by philanthropist and investor Pierre Omidyar.

Across the board, philanthropic and VC investment accounts for a small but significant new force in the journalism field, totaling an estimated one percent of all financial support for news. According to the Pew Research Center's *State of the News 2014* report, "These newer investments—many of which are 'unearned revenue'—do not yet represent a sea change in the business model. But they do signify a pivot in the news world. More than the sum of dollars and cents, this funding patchwork serves as a series of signposts pointing toward the ways journalism may be paid for in the years to come." ⁴

Of course, noncommercial news is not entirely new. Foundations have supported the journalism produced by public broadcasting stations and networks for many years. However, more recent experiments such as digital-first local news sites and hubs for syndicated investigative reporting venture into territory that used to be dominated by ad-supported commercial outlets. These projects must justify themselves to their boards and donors to get support, rather than relying simply on distribution and engagement metrics to attract sponsors.

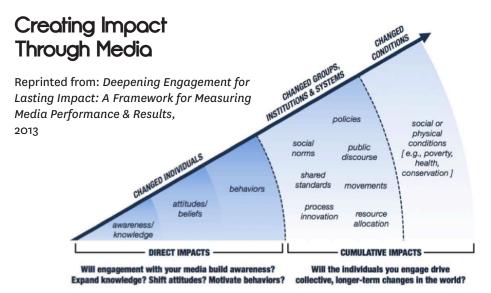
Whatever reason individual funders have for supporting the myriad forms of nonprofit news, their support is disrupting old assumptions about how newsrooms articulate their mission and track their outcomes.



HOW DO YOU DEFINE "IMPACT"?

FUNDERS ARE GRAPPLING WITH THE QUESTION OF HOW TO BEST GAUGE THEIR journalism grants and have commissioned a number of reports on the topic. One useful point of reference is Deepening Engagement for Lasting Impact: A Framework for Measuring Media Performance & Results, a report commissioned in 2013 by the Knight and Gates Foundations.⁵

This guide provides a thoughtful snapshot of how funders and public interest outlets have been working through the process of setting meaningful goals, identifying key audiences, measuring engagement and demonstrating impact. It also offers a model (below) that gets to the crux of the debate about evaluating journalism.



Oriented around the concept of "impact" as "change," this funnel-shaped model traces effects of a story or media project first on individuals, then on institutions and systems and then real-world social or physical conditions—creating what we could call an "impact continuum."

The more you can define your target audience, the better you can estimate its size, and how many you're reaching. Just like a business, your goal is to get as much market share as possible.

If you're a local newsroom, you serve a geographic market. How many people live in your city or your region? If you specialize in political reporting, how many lobbyists, staffers, lawmakers and politicos are around? If you specialize in a particular topic, like education or health, what is the potential audience for your work? News organizations—nonprofit or otherwise—can't thrive if they try to be all things to all people.

IN FOUNDATION LANGUAGE, WHO ARE YOUR "CONSTITUENTS"? JUST LIKE HAVING blocks of an effective evaluation framework for nonprofit news.

MHAT IS YOUR MARKET?



G

complete the story?

collaboration. Did you split the work evenly? Did a newspaper provide images for your story? Was it a tip from a news organization lacking the resources to

- partner/collaborations: Keep track of who you worked with and the nature of the
 - keporter(s)
 - рездиие
 - nu date
 - ສິກງs 🛑

Update it on a weekly basis, including the following information:

do the job.

The easiest way to do this is by establishing an internal list of stories. Your content management system may have this capability, but if not, a Google spreadsheet will

What topics did you focus on?

The first question you want to answer is: What did we do? Or, in other words, what did we cover? The answer will include a total number of stories and details of that coverage—how many stories did you produce? What communities did you cover?

Goal Setting: What Did We Do?

The information you gather should be shared on a regular basis with staff members, whether it's in a weekly email update or discussion at staff meetings.

numbers from the various sources.

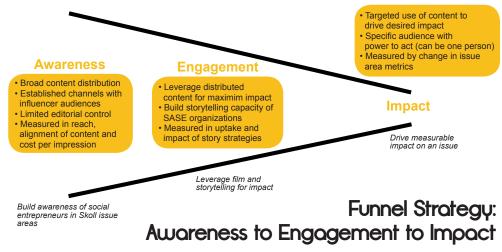
Before we get started, open up your calendar and set a recurring weekly reminder to gather and analyze your organization's metrics. Set another recurring reminder to review the metrics you gather on a quarterly basis to determine if you're faced with a at the right numbers. It's easy to put these tasks off when you're faced with a constant barrage of fundraising deadlines and editorial work, but if you keep up with it week by week, when grant report time rolls around, you can spend your time thoughtfully reporting your impact, rather than hustling to find all of the different

What did you do? Who did you reach? What happened?

Getting Specific: Evaluating Your Impact

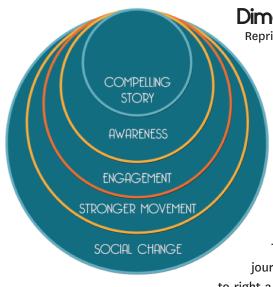
In this way it resembles a number of models that have been developed over the past several years. For example:

- The Center for Investigative Reporting's media impact analyst, Lindsay Green-Barber, developed a journalism impact model divided into three levels derived from social science research: "micro" or individual-level outcomes, "meso" or discourse-level outcomes, and "macro" or structural change outcomes. This model posits that these levels are "interrelated in complex, fluid ways, rather than one leading to the next," Barber says.
- In partnership with the Skoll Foundation, The Sundance Institute has developed a funnel model (below) to represent the role that storytelling plays in the foundation's work to celebrate social innovation. It positions the "exposure to a narrative" at the broad end and narrows all the way down through different levels of engagement to progressively deeper action that reaches key influencers.



Reprinted from The Skoll Foundation/Sundance Institute, 2015

• In their work with documentary filmmakers, The Fledgling Fund has developed a "Dimensions of Impact" model (next page) that moves in ripples out from the story, through awareness and engagement, into movement-building and finally to social change.8



Dimensions of Impact

Reprinted from The Fledgling Fund, 2010

These models can't capture the full range of factors that influence individuals and stakeholders, but they are clarifying for those who practice journalism that accepts social change as part of their mission.

These might include investigative journalists seeking to rally support to right a wrong, accountability journalists

who want to mobilize public support against corruption, or advocacy journalists focused on reporting stories that bolster the case of a particular movement or group. Each of these forms has played a long and storied role in journalism's history, as journalist Finley Peter Dunne famously said, working "to comfort the afflicted and afflict the comfortable." Josh Stearns, the Geraldine R. Dodge Foundation's Director of Journalism and Sustainability, notes in a post on the foundation's Local News Lab that this historical impulse is resurfacing in a raft of online journalism startups.

"Today, I'd argue that journalism is still grappling to identify its theory of change," he writes, "but we are beginning to see more experimentation around setting goals and measuring impact. And, just as there is no one business model for news, there is likely no one answer to this question of journalism's role in making change. Newsrooms and communities have to navigate these questions about engagement together, and define the right focus for their goals." ⁹



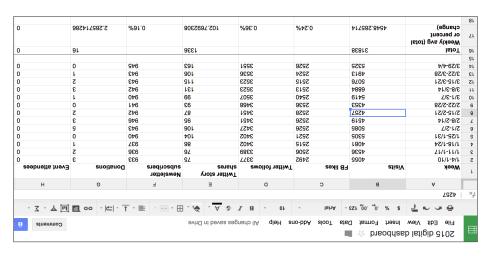
.etisdew

Finally, you should track the quality of your work as recognized by others. Receiving awards and honors for stories proves to your funders, readers and supporters that you are producing professional, high-quality coverage. Keep track of any instances in the same spreadsheet or a detailed page on your

f	sutst2	Run Date	enilbseH	Project Reporter	Partner	Subject	Market
seinut bn	Published	1/5/12	Grand jury reform	Lee van der Voo	The Portland Tribune	Government Accountability	Oregon
seinut bn	Published	91/2/1	lf secret grand juri	Lee van der Voo	The Guardian	Government Accountability	.s.u
tud	Published	2/4/15	Fish sticks, export	Lee van der Voo		Government Accountability	Pacific Northwest
ueless	Published	3/3/15	BIY 169Y-01 19ffA	Robert McClure	KUOW Public Radio	Public Health	Greater Seattle
ssəjəu	Published	3/3/16	Homeless Familie	Robert McClure	KUOW Public Radio	Public Health	Greater Seattle
ssələu	Published	3/3/15	Privacy Or Fundin	Robert McClure	KUOW Public Radio	Public Health	Greater Seattle
ssələu	Published	3/3/12	neselemoH 1sdW	Robert McClure	KUOW Public Radio	Public Health	Greater Seattle
 Fish Consumption 	Published	3/10/15	Balancing risks a	Chris Dunagan	Kitsap Sun	Environment	Mashington
 Fish Consumption 	Published	3/10/15	Feds watch closel	Chris Dunagan	Kitsap Sun	Environment	Mashington
- Solar	Published	3/20/15	нотеомпегs' Рау	Chris Dunagan	Kitsap Sun	Environment	Mashington
n Marshall	Published	3/24/15	State Health Offici	Kim Drury	KING 2	Public Health	Greater Seattle
 Energy Efficiency 	Published	3/27/15	Епегду адvосаtes	Chris Dunagan	Olympia Syndication	Environment	Mashington
- Energy Code	Published	91/4/4	Energy Code Edit	Kim Drury		Insmnorivn	Mashington
- Toxics	Published		Senate Committe		Olympia Syndication	Environment	Mashington
ssələn	Published	91/ <i>1/1</i>	MA s'ettles2 bimA	Robert McClure	KUOW Public Radio	Public Health	.s.u
ssələu	Published	91/8/ 1	Homeless Familie	Robert McClure	KUOW Public Radio	Public Health	.s.u
ge Theft	Published	91/6/ 7	Minning in Court	Stuart Silverstein	FairWarning	Government Accountability	Bellingham
- Puget Sound	Published	4/12/15	T snettuQ-fegbuB	Chris Dunagan	Olympia Syndication	Environment	Mashington .
- Microbeads	Published	91/21/1	Microbeads Ban	Kim Druny		Environment	Washington

- communities covered, neighborhoods, etc.)

 story elements, such as multimedia, interactive databases, etc.
- any other characteristics that are critical to your coverage goals (minority
 - market/geographic location
 - subject or categories (i.e. education, environment)



Your spreadsheet might look something like this:

This digital dashboard should also contain social media and other engagement tool analytics. Track Facebook fans, Twitter followers, and email newsletter subscriber growth, and any metrics that are important to your engagement strategy (i.e., Twitter retweets, FB shares, newsletter open and click through rates, etc.).

To track growth and changes over time on your website, pull the numbers you care about on a regular (weekly is ideal, monthly is okay) basis and compile them in a "digital dashboard" spreadsheet. The exact numbers should be tailored to your organization's goals, but may include pageviews, sessions and/or users, and engagement action analytics, like polls, interactive databases and photo galleries. More details on web metrics and what they mean can be found in our previous guide, Web Metrics: Basics for Journalists. If you use Google Analytics, you can set up a custom dashboard that's e-mailed to you weekly.

Direct distribution

general view of who you reached.

There are two main ways that many nonprofit news organizations reach their target audience. The first is **DIRECT DISTRIBUTION** through your website and social media channels. The second is **PARTNER DISTRIBUTION**, or distribution through partner news organizations. Each is tracked differently, but together they give a

Goal Setting: Who Did We Reach?



THINKING OUTSIDE THE FUNNEL

THESE IMPACT MODELS MAY MAKE LESS SENSE FOR OUTLETS THAT DEFINE THEIR mission differently: to report rather than advocate, provide platforms for users to tell their own stories, act as spaces to increase dialogue instead of narrowing audience members' focus down to a single perspective. Their "theories of change" do not focus on changing minds, but instead on changing the ways audiences acquire a more complex understanding of civic issues.

Models focused narrowly on social change are also unsatisfying for funders who may have yet another engagement goal: reimagining the relationship between news outlets and consumers.

For example, The Knight Foundation has been analyzing how newspapers previously met their "community information needs" and how their collapse has hindered citizens' abilities to participate in democracy. Central to this, the Foundation is investing in developing



innovative journalism forms using new platforms that can fill the gap. Launched in 2006, the Knight News Challenge is an open contest designed to "accelerate media innovation by funding breakthrough ideas in news and innovation."

When they evaluated the Knight News Challenge four years later, they came up with very different standards of success than those outlined in the previous models. The first lesson? "Measure success based on how funding improves the field, not just on the adoption or impact of individual projects." For example, the platform developed by 2011 winner Waldo Jaquith for the website The State Decoded (statedecoded.com) has been adapted in several states and municipalities in order to make state laws more accessible. They noted that other markers of success for news innovation projects include developing user-friendly interfaces, successfully navigating pushback from incumbent media businesses, and finding ways to deftly balance paid and volunteer staff."



Similarly, NPR's Analytics Dashboard¹² focused on helping editors and producers better understand online audience behavior as well as shifting the culture of the newsroom

to be more responsive and nimble in the process.

"A change in culture is equally as important as building a useful tool," writes Melody Joy Kramer, who co-created the dashboard. "You can build the most useful tool in the world, but if you can't change people's behaviors so that they use the tool and understand the value of the tool, then what's the point? Culture—and changing existing habits—is key to introducing a new product in a newsroom."

Kramer wrote that the dashboard had begun to influence newsroom behavior, looping social media analytics into the decision making around editorial and outreach, allowing audience choices to serve as a guidepost.¹³

ô

The data you gather for the story tracker spreadsheet should include information about how your partners used your content, including:

STORY TRACKER

Partner organizations: a list with details about your partners



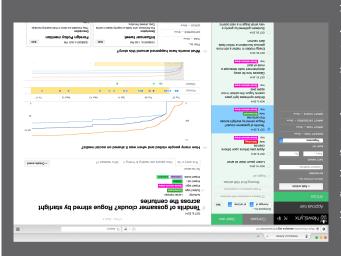
Story tracker: a list of the stories that ran in your partners' media channels



Use two different spreadsheets to track the use of your content by other news organizations.

Partner distribution

by Michael Keller and Brian Abelson while they were fellows at the Columbia Tow Center for Digital Journalism. It's still in beta testing now, but stay tuned. It may be more widely available to nonprofit news organizations by late 2015.



metrics. It was built Facebook and Twitter Analytics, Google and gather pssic and other sources, **L**scepook, Twitter elgoop ni Alerts, them with mentions connect stories, helps you categorize org) is a tool that Mewslynx (newslynx.

иетги

ratings

- overall reach, e.g., monthly sessions/pageviews/unique visitors; circulation and
 - affiliation
 - location (city, state)
 - ed/yı
 - emsn 🛑

This list should includes descriptive information about your partners that will help you analyze who you have—and who you don't. Include the following:

PARTNER ORGANIZATIONS



0			0	0	L		Lueders: Wisconsin agency spending more on outside sen	moo.anilnoHT		El\frameders1/13	
0		0	0	0	L.	sengysdneeng.www/i:qtfn		Green Bay Press Gazette	1/18/2015	Lueders1/13	
0		0	0	0	L	noo.awenasiw.www\\;qttr		MiscNews	1/17/2015 /	£f\fanebeuJ	54
0		0	0	0	L	nttp://www.wiscnews.con	Lueders column: Contractor spending continues to rise	WiscNews	1/17/2015 /	Lueders1/13	53
0		0	0	0	L	nttp://lacrossetribune.cor	Money & Politics: Spending on outside service contracts or	La Crosse Tribune (AP)	1/17/2015	Et\fanabauJ	22
0		0	0	0	L	dylisbusausw.www\\;qttr		Wausau Daily Herald	1/15/2015	Et\fanebeuJ	51
0		0	0	0	L	/moo.ewemtri.www/:qttr	Money & Politics: State agency spending on outside servic	sibaM ATH	1/14/2015	Lueders1/13	30
0		0	0	0	L	.trp://www.postcrescent.		Postorescent.com	1/14/2015	Et\fanabauJ	61
0		0	0	0	L		Wisconsin state agency spending on outside service contri	snuqts	1/13/2015	Et\fanebeuJ	18
0		0	0	0	L.		Bill Lueders: State agency spending on outside service cor	moo.nosibsM	1/13/2016	Et/farabaud	Z¥
0		0	0	0	L	wen/moo.sweqqido/\:qttr	rnegeus: Malker sees end to sky-high spending in governo	Chippewa Herald	1/12/2015	8/tanabauJ	91
0		0	0	0	L	/moo.enilnort.www/:qttr		moo.enilneHT	1/12/2015	8/traebeud	19
0		0	0	0	L.	sangysdnaang.www/:qtfn	Walker sees end to sky-high spending in governor's race	Green Bay Press Gazette	1/11/2016	g/ţsuapanŋ	91
0		0	0	0	L	noo.awanasiw.www\\;qttr		MiscNews	1/10/2015	8/tanabauJ	13
0		0	0	0	L		LUEDERS COLUMN: Walker: Election spending may decli	WiscNews	1/8/5016	Pueders1/6	15
0		0	0	0	L.		Money & Politics: Gov. Scott Walker sees end to sky-high:	(9A) enudirT sesonO s.	1/8/5016 1	Pueders1/6	11
0		0	0	0	L		Money & Politics: Walker sees end to sky-high spending in	BID9M 9TH		8/tanebeuJ	10
0		0	0	0	L	iven-rituomylq.www\\:qttr		Plymouth Review	1/7/2015	Pueders1/6	6
0		0	0	0	L.	nttp://www.postcrescent.		Postorescent.com	1/7/2015	Pueders1/6	8
0		0	0	0	L	venblefirlsnam.www\\:qttr		Vews-Herald Media		8/tanebeuJ	- 4
0		0	0	0	L	igenienosiw.www\\:qtfr	Walker says campaigns could get cheaper: column	Wisconsin Rapids Daily Tribune	1/6/2015	Pueders1/6	9
0		0	0	0	L.	dylisbussusw.www\\:qttr		Wausau Daily Herald	1/6/2015	6/traebeud	
0		0	0	0	L	nttp://urbanmilwaukee.cc		Urban Milwaukee		8/tanebeuJ	*
0			0	0	L.		Bill Lueders: Gov. Scott Walker sees end to sky-high spen-	moo.nosibsM	1/6/2015	Pueders1/6	-
0		0	0	0	L	/moo.aum/tsi.www/:qtfr	Gov. Scott Walker sees end to sky high spending in Wisco	snuuts	1/6/2015	8/traebeud	
Phot	Sidebar	Column/Editori:	Follow	pesuepuo) nisi	n Jul	Headline	News outlet	Date 1	Bnis	1
	٢	1	н	9	3	3	O O	0	8	٧	
										Bnis	¥
						3 - △ 円 回 00		or - lishA - csr 400	** o * s <u>∃</u>	. Lug	



DRAWING CLEAR LINES

EVEN IF IMPACT EVALUATION IS NOT FOCUSED ON ADVOCACY GOALS, REDRAWING the boundaries among audiences, the reporters and community organizations may feel too porous for newsrooms that still operate with a closed editorial model that centers on the tenets of objectivity, fact-checking and journalistic independence.

This debate is not new. It may seem that the rush of participatory digital platforms has forced us to rethink top-down reporting methods; the conversation about the public's role in news production has been raging for decades. In 2002 Bob Steele laid out the different positions that news outlets might play: as independent reporter, detached observer, advocate, supporter, opinion leader, agenda setter, builder or activist.¹⁴

He identified a tendency to draw a vertical line in ethical debates: "Over on the one side is independence and detached reporting, and on the other side is participation, advocacy, activism. We see one side as right and good, the other side as wrong and bad."

Instead, Steele suggests, it might be more useful for reporters to conceptualize horizontal lines (as illustrated in the graphic to the right), representing a continuum of participation, guided by independent judgment and the needs of their communities. Each role journalists may play (independent reporter, detached observer, advocate, etc.) in this new model suggests a slightly different theory of change, with corresponding differences in benchmarks, goals and performance indicators.

Independent ReporterMessenger
Detached ObserverInterpreter
AdvocateWatch Dog
SupporterPromoter
Opinion LeaderIntermediary
Agenda SetterConvenor
BuilderParticipant
ActivistThinker

All of this depends, however, on journalists maintaining audience trust-a commodity currently in short supply. With a sharp rise in partisan media, questions of news bias have come to the forefront. Participatory and citizen media are providing new sources of information, but also raising questions about sourcing and fact-checking. The influence of advertisers on content has long been an issue for editors, but now foundation funding is raising new concerns about journalistic independence.

As the Nelson Poynter Scholar for Journalism Values for more than a decade, Steele has trained media leaders and news organizations on reporting ethics.

"There's so much emphasis on transparency in this era, and I'm a big believer in (it)," he said. "But transparency without accountability is hollow, and accountability is built on having quality control, built on skill, built on journalistic purpose and commitment. Too often in this era that all goes by the wayside. The pressures on editors and journalists is phenomenal—to produce more, much more quickly. And if we lose that checks-and-balances process or there's no quality control in place, then you lose the accountability. You can be transparent all you want, but it doesn't solve the problem." 15

Supporting newsrooms in maintaining such quality control is one way that funders can help to ensure impact without calling a newsroom's integrity into question.

Tom Rosenstiel, the executive director of the American Press Institute and coeditor of The New Ethics of Journalism: Principles for the 21st Century, offers three guidelines for the effective journalistic transparency that funders and newsrooms should keep in mind:

- Show how the reporting is done and why people should believe it.
- Acknowledge your intentions, and be honest about how that might impact what you report and how.
- Engage community as an end rather than a means.

"Journalism must be accurate, transparent," he writes, "and should serve citizens, not simply leverage them for commercial reasons." 16





of pageviews isn't as important as who the partner is and the implied audience it

details can be kept in the "News organization" database. For partners, the number

worksheet. Otherwise average monthly pageviews, circulation and broadcast

If they provide web analytics by story, keep track of those in the "Story tracker"

this by calling or emailing each person to request specific numbers, or sharing a

Google Form for them to fill out that will feed into a Google Spreadsheet.

reaches.

search for pickups and citations of our work online, in print and broadcast.

pickup details and metrics on your content on a regular basis. You can accomplish InvestigateWest, try to establish a relationship with their analytics staff to request It you have content agreements with a small number of organizations, like

website and download what they want to use. To estimate the size of our reach, we More than 230 news organizations have used our content. Partners log in to our Lauren: At WCIJ, we give our content away for free to news media in Wisconsin.

produce and distribute our stories in the Pacific Morthwest.

Jason: At InvestigateWest, we work with more than a dozen media partners to

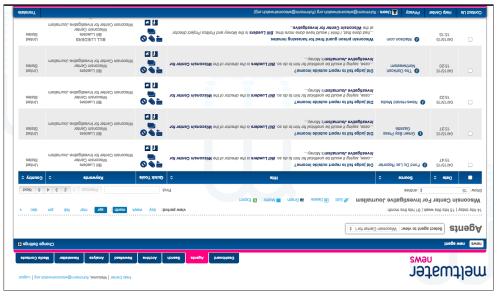
wisi determine how you should track its use.

Now it's time to populate your story tracker. The way you distribute your content

Description of larget Audiences

- 1		U		abachodtold odT	archiotom A	haumann naila	odbT poff vool9	30
١		L		IM	Berlin	Newspaper	Berlin Journal	82
		L		IM	Beloit	Newspaper	Beloit Daily News	72
		0		CA	Mill Valley	Online communit	Before It's News	56
		L	Capital Newspapers	IM	Beaver Dam	Newspaper	Beaver Dam Daily Citizen	52
		L		IM	Barron	Newspaper	Barron News-Shield	54
١		L	Capital Newspapers	IM	Baraboo	Newspaper	Вагароо Иема Republic	53
ı		L		IM	Baldwin	Newspaper	Baldwin Bulletin	55
		L		IM	Madison	Newspaper	Badger Herald	51
ı		0		IM	Madison	ənilnO	AV Club Madison	50
		L		IM	Augusta	Newspaper	Augusta Area Times	61
		L		٨N	New York	Newspaper	Associated Press	81
		L		IM	Ashland	Newspaper	Ashland Daily Press	Z١
		0		IM	Ashland	Bold	Ashland Current	91
		0		Z∀	Incson	Newspaper	Arizona Daily Star	12
		L	Gannett Wisconsin Media	IM	Appleton	Newspaper	Appleton Post-Crescent	ÞΙ
		L		IM	ogitnA	Newspaper	Antigo Daily Journal	13
		0		AI	səmA	Newspaper	Ames Tribune	15
۱		L		IM	Amery	Newspaper	Amery Free Press	11
	☐ Circulation ☐ Circulation	*19amsm Anw	▼ noitsiliftA	State	City	Type	News outlet	L
ı	н 9	3	3	a a	0	8	Α	r i
ı	н 3	_	-	ď	<u> </u>	a a	•	×4
ı								¥
ı	^ Z ^ 📥 🎹	■ ∞ ^ ← ^	T - ≣ - ⊞ - ⊞ - 1	. A 2 1	B - 01	~ lsinA	/ - EZI 00. 0. % \$ 4 € ~ □ =	
ı					man diam	010 001 01001	777 77110 1 10011 4014 107 011	

print monitoring or a searchable archive of their member newspapers. You should also check with newspaper associations in your area to see if they offer



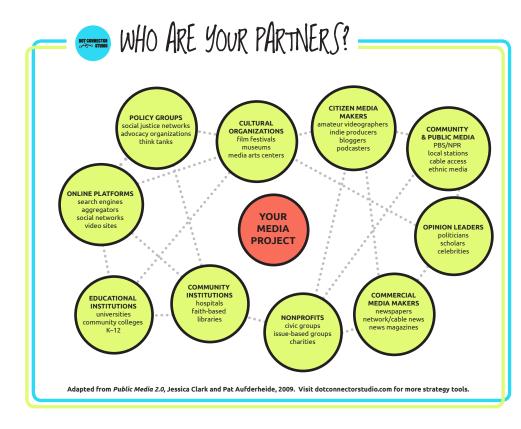
along with audience estimates from Comscore and Compete. service like **MELTWATER** and **VOCUS**. Media mentions will be compiled for you, Alternatively, if you have the budget for it, use a paid clipping, or media monitoring,

engines and the top 10 news sites that use your content.

that Google Alerts may miss, search for the same keywords on different search

keywords. To find results usmes and story-specific your name, reporters' all variations Set up GOOGLE ALERTS time to get searching! analytics from each, it's request 01 bartners it you have too many





Just as journalists must establish transparency in their relationships with foundations and other supporters, they must also clearly define their relationships with other outlets, community partners and advocates, as illustrated in the diagram above. Funders often see collaboration as an important tool for increasing the impact of their investments. However, at a certain point, collaboration can move beyond simply amplifying coverage or engaging audiences in an issue. Defining appropriate boundaries for partnerships is key.



SHOULD THERE BE A PRENUP FOR NEWSROOMS?

BECAUSE OF THE COMPLEX RELATIONSHIPS BETWEEN MISSION, QUALITY, AUDIENCE engagement, independence and social outcomes, many journalists are frustrated when asked to account for the impact of their work. Charles Lewis and Hilary Niles of American University's Investigative Reporting Workshop sum up this stance nicely in their 2013 report, Measuring Impact: The Art, Science and Mystery of Nonprofit News:

Nonprojit News:

[I]t should be noted that veteran reporters and editors, particularly of the investigative ilk, have an inherent, almost visceral dislike of audience measurement and engagement strategies and other metrics-producing data. They perceive themselves, first and foremost, as intrepid hunter-gatherers of information, hearty truth-tellers treading through the often extremely difficult, well-nigh impossible terrain of disingenuous politicians, opaque institutions, potentially litigious, public relations-larded corporations, trying to do original reporting that cannot be reduced to mere data, an inhospitable milieu. ... They also believe, correctly, that sometimes the most significant journalism is the least read, least viewed initially, stories discovered months or even years later, or maybe crucial to public understanding of complex issues but in an undramatic way.¹⁷

The report raises questions for funders of news projects—considering that their own funding may be perceived as undercutting the integrity of that journalistic piece. How funders answer these questions relies on agreements they make with grantees about whether and when journalism can or should aim to make change. These decisions will in turn shape impact assessment.

Some funders may still choose to take journalism's value to democracy as an article

bit.ly/impactglossary.

Impact Project's website at available on the Media The glossary is currently the Media Impact Project. tor Digital Journalism and University's Tow Center together with Columbia tor Investigative Reporting, developed by the Center INDICATORS GLOSSARY OFFLINE dualitative indicators with classifying **£hese** านซูเพ พชมเ nox

One strategy to compile these anecdotes is an online form shared with all staff members to submit examples of impact. One example is CIR's Outcome Tracker (shown on the left).



created.

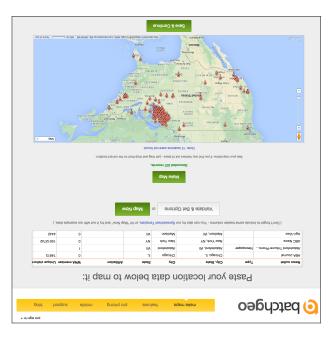
Anecdotal evidence of impact that resulted from your work should be compiled in a spreadsheet or database similar to, and ideally linked to, those you've already

objujou and policy.

We're going to shift away from quantitative analytics and talk about story vectors, i.e., news with a direction and a velocity. You want to prove to your funders that your work is contributing constructively to the conversation and moving public

Goal Setting: What Happened?

focused on. locations your work has and what geographic peeu cited or picked up where your stories have settings. Use this to map สตใทรยเมชิ map from a spreadsheet the data you want to is copying and pasting BATCHGEO. All it takes out using a tool such as want to try mapping it sbreadsheets, you might geographic tag and is in data has some type of Because much of this



NOW YOU HAVE A BUNCH OF DATA THAT YOU CAN ANALYZE ALL TOGETHER— WHAT you covered and how much, who you reached and where, and some anecdotes and other indicators on the types of impact you had.

TELL YOUR STORY



of faith, providing little more than operational support, and only asking for proof that the project was completed. Others may hone in on a particular area of coverage without specifying reporters' subjects or conclusions. Still others maintain a dual focus—on both individual grantees and the broader health of the industry.

Working with journalism grantees to carefully define what constitutes impact in each case—and what to track as a result—can take extra time up front. But ultimately, it will head off misunderstandings, allow both funders and grantees to identify appropriate boundaries for interacting with one another, and strengthen the strategies that grantees use to engage audiences and stakeholders.

A useful tool in approaching the question of defining impact, specifically in the realm of documentary film, is a site produced by Active Voice: *The Prenups: What Filmmakers and Funders Should Talk About Before Tying the Knot*¹⁸ (theprenups. org). Based on in-depth interviews and focus groups with both filmmakers and foundations, this framework lays out a set of "archetypes" for both groups that helps them to understand one another's goals and motivations.



Reprinted from Active Voice

Walking both parties through questions designed to surface roles, expectations, power dynamics and business relationships before "tying the knot," *The Prenups* has become a standard tool for documentary producers and funders in the US and UK.

We can reframe the questions to consider about evaluation to fit journalism projects:

- What is the purpose of reporting and evaluation on this project?
- What must the grantee report to the funder and when? For example, progress in

production, new project advisors, changes in the budget or updates on subjects?

- What happens if the grantee is delinquent in providing interim reports? Are there sanctions? Can the funder withhold funds?
- After the project or grant period is completed, what is the time frame for evaluation of impact?
- What is covered by short-, medium- and long-term evaluations?
- How will impact be measured and what specific data is the grantee to collect for evaluation?

Answering these questions together can help funders and media outlets nail down what type of evaluation to put into place.



WRAP UP: DO's & DON'T's

READY TO FUND YOUR NEWS ORGANIZATION? HERE'S A QUICK CHEAT SHEET:

Do nee tools and templates that make data gathering and interpretation

Do make a recurring appointment on your calendar to keep data gathering

Do set benchmarks and goals, and look at both trends and totals.

manageable.

easier.

Do help your entire team understand and discuss the data you're gathering—

and why.

Do tell a story—your story—with the data that really matters for your

organization.

Don't data dump. Every report should have a sentence or two highlighting

what's important—good or bad.

a certain publication that really indicates the impact you've had. Don't just gather quantitative data. Sometimes it's an e-mail or a mention in





SHARING OUTCOMES OUT LOUD

AS JOURNALISM CONTINUES TO REINVENT ITSELF, TWO OF THE MOST VALUABLE steps that funders can take are to explicitly provide support for evaluation, and to work with journalism projects and researchers to publish what they learn.

Richard J. Tofel—president of online investigative newsroom ProPublica, and a former funder at the Rockefeller Foundation—laid out his own impact taxonomy.¹⁹

"Put most simply, different sorts of journalism have different objectives, and therefore will produce—seek to produce—quite different sorts of impact," he writes. Hard news seeks to inform, feature writing seeks to entertain, and opinion seeks to persuade. However, according to Tofel, ProPublica's goal is to produce two distinct types of high-impact journalism: "Explanatory journalism" which "seeks primarily to elucidate, while investigative journalism, even if sometimes only implicitly, seeks change. The impact that results is thus also different: the impact of explanatory journalism will be determined by measuring how much readers' awareness or understanding has increased, while the impact of investigative journalism must be judged by how much things beyond the reader have changed."

The report goes on to outline several of the complex questions related to journalism and advocacy, and to detail how ProPublica regularly charts impact through a document called the *Tracking Report*.

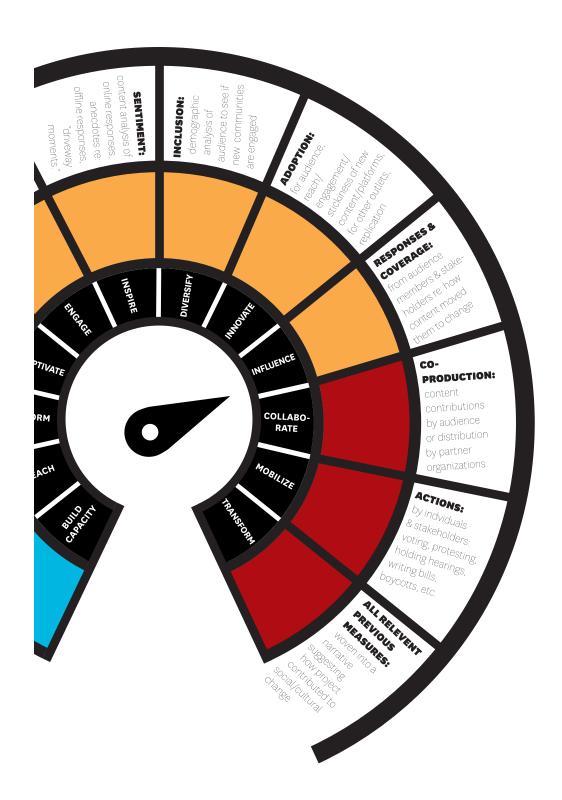
For each published story, this includes key partnerships, prominent coverage or reprints, official actions influenced by the story, opportunities for change such as related hearings or studies, and "ultimately, change that has resulted. These last entries are the crux of the effort. They are recorded only when ProPublica management believes, usually from the public record, that reasonable people would be satisfied that a clear causal link exists between ProPublica's reporting and the opportunity for change or impact itself." These tracking reports are rolled up periodically into an *Impact Report*.

However, Tofel writes, "the final and most important test of ProPublica's claims of impact comes when public credit is taken. This occurs occasionally on ProPublica's website (where a subsection of "About Us" is headed Impact), but most regularly with ProPublica's annual report." ²⁰

Despite all of these efforts, Tofel concludes, "true impact—in the real world change sense that we have been discussing it in this paper—is relatively rare." Like many philanthropic investments, there is a level of difficulty and risk involved in funding journalism for social good. However, many less quantifiable outcomes may result.

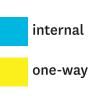
Rigorously proving a causal relationship between reporting and social change is very difficult—"there is no one reliable measure of journalism's impact, no single algorithm that can be devised, no magic formula to load into a spreadsheet or deploy in an app." Rather, he observes, sometimes words alone can explain how the many different trajectories resulting from a single investigation contribute to a broader shift, sometimes over a very long period.

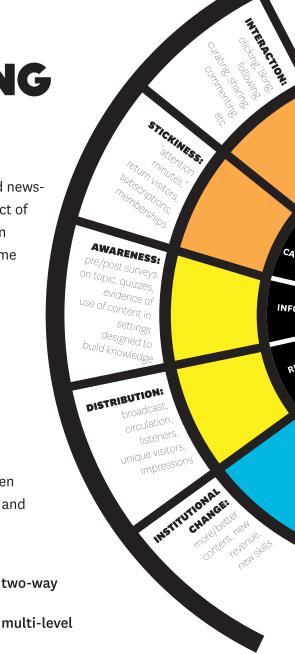
Tofel's analysis demonstrates how it might take the very toolset of an investigative reporter to tell the story of a journalism project's impact—an ability to crunch numbers combined with a skeptical eye for spurious data, the patience and skill to assemble varying accounts from many sources, and the tenacity to follow the twists and turns of a process to its apparent conclusion.



THE
JOURNALISM
IMPACT
PLANNING
GAUGE

The methods that funders and newsrooms use to assess the impact of journalism projects depend on the goals that they define. Some goals require that evaluators pay attention to the newsroom's internal dynamics, others focus mainly on oneway dynamics of audience reach and responses, and still others take into account two-way or multi-level relationships that define what we call "story-vectors" between content, issues, stakeholders and institutions.







IMPACT IN ACTION

AS IS THE CASE WITH MANY COMMONLY USED NEWSROOM METRICS PACKAGES such as Chartbeat (chartbeat.com) and Parse.ly (www.parsely.com), is your focus on tracking audience reach and engagement? Or do you want a full-fledged evaluation process, complete with audience surveys, influence analysis, content analysis and media analytics? What do the journalists think about that?

Flip this booklet for a nuts-and-bolts guide to how a pair of newsrooms are assessing their work in terms of outputs, outcomes and impact.

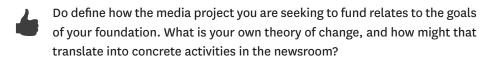
And if you're curious to find more case studies of journalism impact, visit the Media Impact Funders' Assessing Impact of Media (AIM) resources:

bit.ly/AIM_journalism



WRAP UP: DO's & DON'T's

READY TO GET STARTED ON WORKING WITH NEWS GRANTEES TO ASSESS IMPACT? Here's a quick cheat sheet:



Do have a frank conversation with your grantee about where to draw lines that will protect the project's editorial independence (see questions from The Prenups above as a discussion-starter).

Do prepare to be transparent, and answer hard questions about the outcomes you seek.

Do celebrate both successes and productive failures. The impact evaluation process should be informative and strategic, not punitive.

Don't expect grantees to conduct rigorous evaluation without providing funds and related support for it.

Don't confuse outputs with outcomes—the number of stories published does not equal changed minds, habits and fields.

Don't neglect the long tail of impact—build in checkpoints at various stages of the project rather than a single evaluation at the end.

Don't forget that the outlet may be answering to multiple funders, as well as audiences, board members and stakeholders. Temper your reporting expectations accordingly.



FOOTNOTES

- Robert G. Kaiser, "The Bad News about the News," October 16, 2014: http://www.brookings.edu/research/ essays/2014/bad-news#
- Eric Newton, "How Philanthropy Can Help Create Informed and Engaged Communities," April 12, 2011: http://www.huffingtonpost.com/eric-newton/philanthropy-informed-engaged-communities_b_847807.html
- Jesse Holcomb and Amy Mitchell, The Revenue Picture for American Journalism and How It Is Changing, March 26, 2014: http://www.journalism.org/2014/03/26/the-revenue-picture-for-american-journalism-and-how-it-is-changing/
- Pew Research Center, State of the News Media 2014, March 26, 2014, http://www.journalism.org/packages/ state-of-the-news-media-2014/
- LearningforAction, Deepening Engagement for Lasting Impact, October 2013: http://www.learningforaction.com/wp/wp-content/uploads/2014/08/Media-Measurement-Framework_Final_08_01_14.pdf
- Lindsay Green-Barber, "3 Things CIR Learned From Analyzing the Impact of Rape in the Fields," August 18, 2014: http://www.revealnews.org/article-legacy/3-things-cir-learned-from-analyzing-the-impact-of-rape-in-the-fields/
- Sally Farhat Kassab, "What 30 Foundations Have Learned from Media Projects They Support," February 5, 2015: http://www.skollfoundation.org/what-30-foundations-have-learned-from-media-projects-they-support/
- Emily Verellen, From Distribution to Audience Engagement Social Change Through Film, August 2010: http://www.thefledglingfund.org/wp-content/uploads/2012/08/From-Distribution-to-Audience-Engagment.pdf
- Josh Stearns, "Journalism's Theory of Change: From Community Engagement to Civic Action," August 4, 2014: http://localnewslab.org/2014/08/04/journalisms-theory-of-change-from-community-engagement-to-civic-action/
- Richard C. Harwood, Assessing Community Information Needs, October 17, 2011: http://www. knightfoundation.org/publications/assessing-community-information-needs
- Arabella Advisors, Knight News Challenge 2010-2011: What We Learned, August 26, 2014, http://knightfoundation.org.proxo.club/publications/knight-news-challenge-2010-11-what-we-learned
- Melody Kramer, "Building Smart Newsroom Tools," June 5, 2014: https://source.opennews.org/en-US/learning/building-smart-newsroom-tools/
- Melody Kramer, "Social Sandbox Mega Recap Post," January 6, 2015: http://www.melodyjk.com/socialsandbox-mega-recap-post/
- Bob Steele, "The Ethics of Civic Journalism: Independence as the Guide," August 25, 2002: http://www. poynter.org/uncategorized/2128/the-ethics-of-civic-journalism-independence-as-the-guide/
- Gretchen A. Peck, "Trust in Media," October 6, 2014: www.editorandpublisher.com/Features/Article/Trustin-Media#sthash.xPMMeYEo.dpuf
- Tom Rosenstiel, "Why 'Be Transparent' Has Replaced 'Act Independently' as a Guiding Journalism Principle," November 24, 2014, http://www.poynter.org/news/media-innovation/223657/why-be-transparent-is-fnow-a-better-ethical-principle-than-act-independently/
- Charles Lewis and Hilary Niles, "The Art, Science, and Mystery of Nonprofit News Assessment," July 10, 2013, http://investigativereportingworkshop.org/ilab/story/measuring-impact/
- 18. Active Voice, The Prenups, 2009, http://www.theprenups.org/
- Richard J. Tofel, Non-Profit Journalism: Issues Around Impact, 2013, https://s3.amazonaws.com/ propublica/assets/about/LFA_ProPublica-white-paper_2.1.pdf
- . See an example of their 2013 report: www.propublica.org/about/impact-in-2013-from-our-annual-report

